

# Holidays

# School books are away Free to do what you desire Time flies in pleasure.

# Haiku

English — Writing haiku poems

ILA110



2012/1

#### Learning Outcome

You will write haiku poetry.

In this resource you will learn about a special type of Traditional Japanese poetry called haiku (hi-koo).



#### Here are some signs you will see in this resource:



Look.



Talk to your supervisor.



Write or draw.

#### You will need:


- extra paper for draft writing
- a pen or pencil
- personal spelling list.

# Activity 1 | Hei mahi 1

#### Learning Intention one

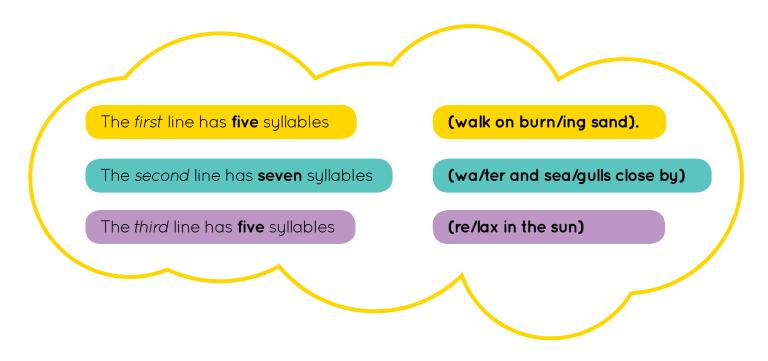
I will learn about the form of haiku poetry.

Read this poem and information with your supervisor.



This is a haiku (hi-koo) poem. Haiku began in Japan a long time ago.

Haiku are short poems with three lines or stanzas.



Syllables are the sounds made when breaking words into parts.

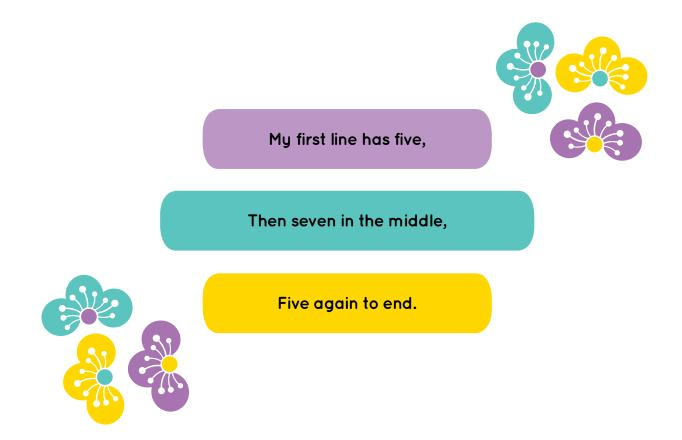
We read and say **water** in two sounds - wa/ter.

**Tomorrow** has three sounds - to/mor/row.

As there are only three lines to a haiku poem, they are usually written about simple things, such as animals, trees, flowers, seasons.

# Activity 2 | Hei mahi 2

Here's a haiku to help you remember the number of syllables -





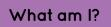
Say this poem and tap out the syllables with your supervisor.

# Activity 3 | Hei mahi 3



Haiku poems can almost be like riddles.

Read this haiku and name the animal.



Thick fur and long tail Up in the trees eating leaves, Sharp claws to climb with.



# Activity 4 | Hei mahi 4

Read this haiku. Give it a name and draw what it is around it.



Name \_\_\_\_\_

Falling slowly down Fluttering from the branches Dancing in the breeze.

# Activity 5 | Hei mahi 5

Name \_\_\_\_\_

What name would you give this haiku? Try to think of a name that is not in the poem.





## Activity 6 | Hei mahi 6



This haiku is about a dog. The first two lines are written. Write the third line to finish it. Practise first in the planning space.

Try not to use the word dog, so the haiku is like a riddle.

Remember the last line has five syllables. Tap out your syllables.

#### Friendly

Four legs and fine hair A best companion and mate


# Activity 7 | Hei mahi 7

Often haiku are about nature and animals. Try to make a picture of a scene with your words. Leave out words that are not important.



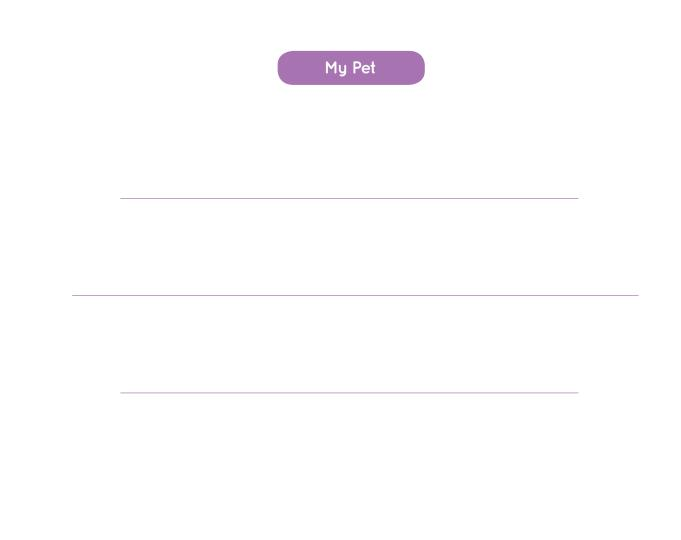
Write a haiku about a cat. Use some of the words from the next page to make your picture of a cat.

Practise first in the planning space and tap out the syllables.





Ask your supervisor to check your haiku before you write it here.



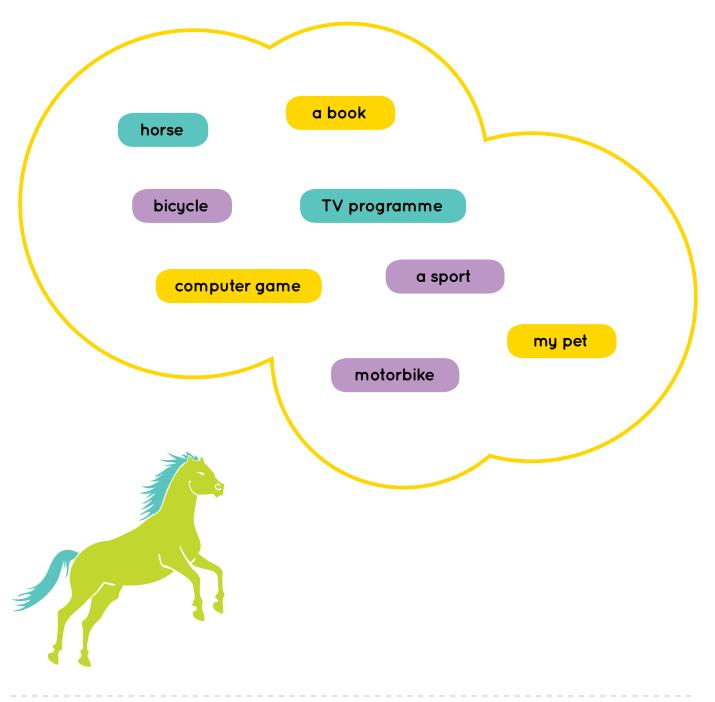
# Activity 8 | Hei mahi 8

#### Learning Intention two

I will use the form of haiku poetry to write my own poem.


Now it's time to write your own free-choice haiku.

This haiku could be one of the ideas below or anything you like.





Think up a name for your haiku in the circle. Write ideas and important words around it.



## Activity 9 | Hei mahi 9

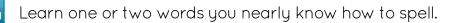


Write a draft copy on your piece of lined paper or use the extra paper in page 17.

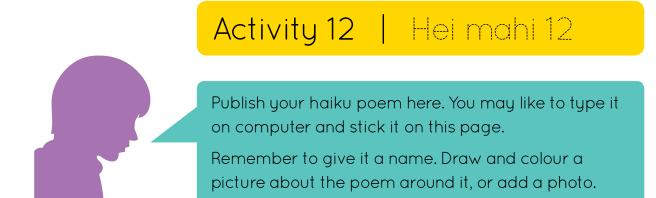




## Activity 11 | Hei mahi 11







Title		
	Title	_
		-

# Activity 14 | Heimahi 14 Checking up time



Look back to check your work.

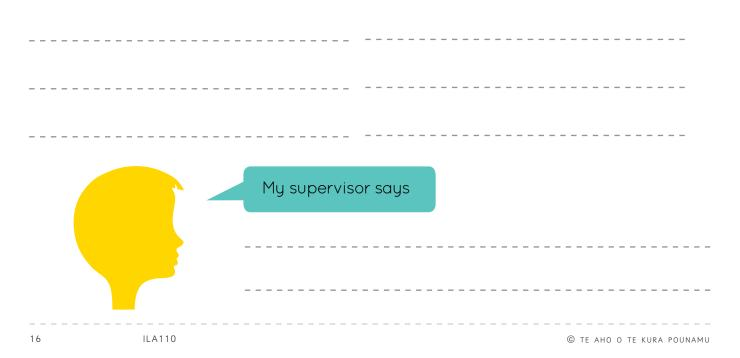
Pin the draft copies of your haiku to the back of this workbook.



Tick the correct box.

	Yes	No
l gave names to haiku poems	$\bigcirc$	$\bigcirc$
l completed a haiku	$\bigcirc$	$\bigcirc$
l drew pictures about haiku poems	$\bigcirc$	$\bigcirc$
I wrote two haiku poems of my own with the correct number of syllables	$\bigcirc$	$\bigcirc$
Did you read your poems to someone else?	$\bigcirc$	$\bigcirc$





# Extra Paper


### Assessment and evaluation

Complete the assessment and evaluation.

Return it to your teacher with your writing.

LEARNING INTENTION	NOT ATTEMPTED	HAD A GO	SUCCEEDED	DID VERY WELL	DID AN EXCELLENT JOB
l can talk about my ideas with my supervisor.					
l can recognise the syllables in a haiku poem.					
l can write a haiku poem with the correct number of syllables.					

Something new I learned

Something I would like my teacher to comment on

Supervisor comment

Teacher comment

### Acknowledgements

Every effort has been made to acknowledge and contact copyright holders. Te Aho o Te Kura Pounamu apologises for any omissions and welcomes more accurate information.

#### Illustrations

All illustrations and diagrams copyright © to Te Aho o Te Kura Pounamu, Wellington, NZ.



Copyright © 2012 Board of Trustees of Te Aho o Te Kura Pounamu, Private Bag 39992, Wellington Mail Centre, Lower Hutt 5045, New Zealand. All rights reserved. No part of this publication may be reproduced or transmitted in any form or by any means without the written permission of Te Aho o Te Kura Pounamu.

